

THANK YOU!



Thank you so much for purchasing the 10 Plagues Bible Story Wheel! This product is designed to get you and your child reading the Bible together. It is my desire that you and your child can make memories together, while also learning God's True Word, the Bible. If you have any questions regarding this product, please do not hesitate to contact me in my TPT store. The store link is provided below.

Heartprints for Littles

TERMS OF USE

©Heartprints for Littles



By purchasing this product, you are granted permission to print and use this product for home or classroom use only. Duplication for entire church or school purposes is strictly forbidden without purchasing additional licenses. This resource cannot be copied, shared, or used by another user without purchasing. All rights reserved.

The 10 Plagues Bible Story Wheel

Leaving eternal heartprints on your children.



What Makes Our Crafts Special?

Our hands-on, play-based crafts bring Bible stories to life! These crafts are intended to be created while reading the Bible stories that goes along with them. Your child or student will look forward to retelling the Bible story with this wheel craft.


The 10 Plagues Bible Story Wheel Instructions:


Color and cut out both wheels. Place the wheel with the title on top. Have an adult place a fastener through the center of both black circles. Finally, have the child turn the wheel, discussing the story of the 10 Plagues. A color version is also provided for your convenience, along with a bonus numbered option.


Supplies Needed:

Markers/Crayons Scissors Fasteners (1per student)

















With thanks, clip art and fonts for this product are from the following:







